



Designed for spill light defence

# THE FLOODLIGHT REPLACEMENT OF CHOICE

True to its name, the new Champion floodlight provides excellent spill light control and project flexibility. Featuring three different light distribution positions, it is an ideal choice for wide-ranging refurbishments of conventional installations – in sports and other areas.



Areas for controlled spill light

EF

Recreational

sports





Apron

spaces



2

Transportation & industrial areas

Multi-sports halls



# LIGHTING PROJECT FLEXIBILITY

Installation lighting requirements are dependent on the sport and the competitive level. The higher the level of competition, the greater the requirements. Designed for flexibility, Champion covers a broad range of sports lighting needs.



### **LIGHTING BY DESIGN**

Champion combines powerful output with a choice of three different visor types and three light distribution designs (V1, V2, V3) to provide excellent illuminance and uniformity. A version without visor is also available.

Champion	V1 55°	V3 65°	
Without visor		Up to 117 871 lm	
Painted visor (VSP)	Up to 116 166 lm	Up to 115 030 lm	Up to 113 894 lm
Painted visor with Back Spill Control (VSP BSC)	Up to 98 983 lm	Up to 97 989 lm	Up to 96 995 lm
Reflective visor (VSR)	Up to 119 149 lm	Up to 118 439 lm	Up to 117 871 lm



### **DRIVEN TO PERFORM**

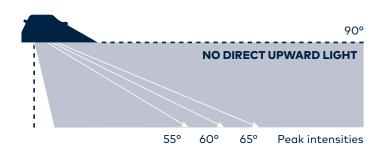
With its compact gearbox, Champion delivers superb performance in all types of installations. Fully controllable over DALI-2 and DMX RDM, it provides instant, flicker-free lighting while also supporting stepped illumination levels as well as event and dynamic lighting scenarios.



FRONT VISOR

## **CONTROL UNWANTED LIGHT**

Champion can be equipped with an anthracite painted visor (VSP) for Lambertian reflectance or a high reflectivity material visor (VSR) for specular reflection. Both offer excellent spill light control. The painted visor can be delivered as a full Back Spill Control version (with a black internal reflector and a rear visor), and with an additional front visor too.

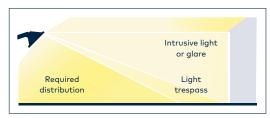




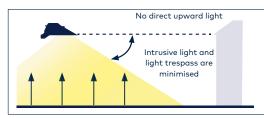
WITH AN ADDITIONAL REAR VISOR

# KEEPING LIGHT POLLUTION TO A MINIMUM

Champion is a genuine 'no tilt' solution for sports training and small stadium installations. Combining quality optics with flat glass technology and an integrated visor, it focusses light forward at 0° tilt with a defined cut-off to help reduce artificial sky glow, glare and intrusive light.



Components of light pollution.



Champion provides no direct upward light when not tilted.



### **OBSTRUSIVE LIGHT**

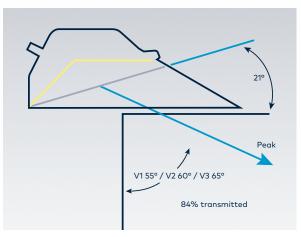
Pitches are particularly suitable for lower column heights and zero uplight lanterns.

### **ULR VALUES**

Upward light ratio (ULR) values of lighting solutions must conform with EN 12193 environmental zone guidelines

### KNOW YOUR NEEDS

Illuminance values on the pitch can range from 75 to 500 lux. It is important to know the right lighting class needed to meet specific standards.



Champion "flat glass" technology

### UPWARD LIGHT RATIO (ULR)

The ULR value is used to calculate the maximum permitted percentage of light that may be emitted by a luminaire or lighting installation at or above the horizontal when mounted. It defines sky glow limitations based on four environmental zone categories – E1 to E4.

### CHAMPION "FLAT GLASS" TECHNOLOGY

Champion's front glass is inclined inside the floodlight. The front of the body acts as a cowl for full-cut-off and provides a 'virtual' light emitting surface which remains parallel to the ground.

# IDEAL FOR REFURBISHMENTS

### TRAINING AND RECREATIONAL AREAS

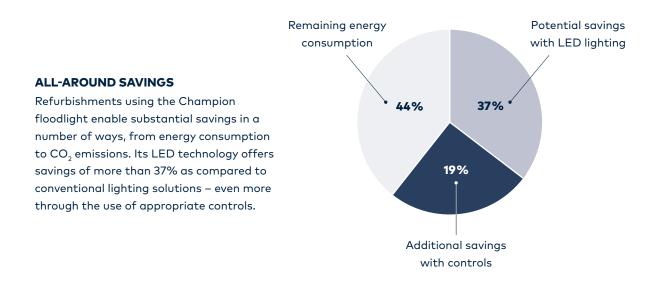


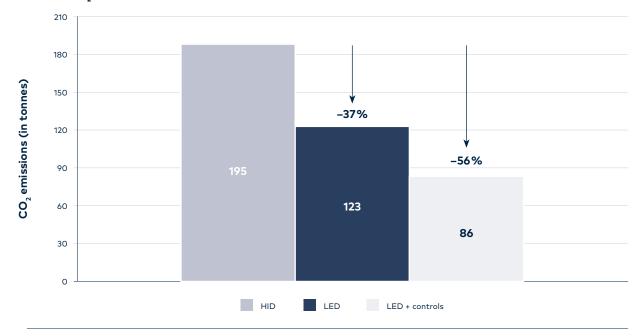
### **EXISTING INSTALLATION**

20 x 2 kW HID Floodlights 214 lux Uo (Emin/Eave): 0.76 GR max.: 48 ULR: 0% Controls: switching

### LED REFURBISHMENT SOLUTION

28 x Champion 938 W 218 lux Uo (Emin/Eave): 0.71 GR max.: 46 ULR: 0% Controls: switching / dimming





### TOTAL CO, EMISSIONS OVER A LIFETIME (15 YEARS)

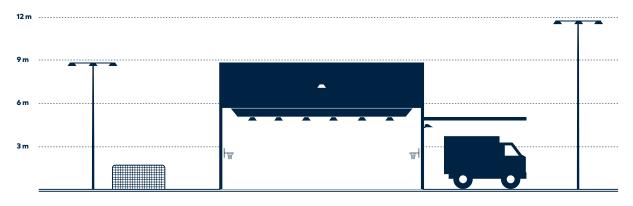


### LIGHTING WITH CHAMPION

During a refurbishment project, it is important to consider the weight and windage of selected products and their suitability for existing or proposed mounting structures. Note that a floodlight mounted horizontal to the ground, as with an asymmetric distribution, helps to decrease windage and provides better control of spill light.



# INSTALLATION POSSIBILITIES



Safety and simplicity are crucial when installing and maintaining a high-powered floodlight at great heights. As a complete lighting solution for both outdoor and indoor spaces, Champion is ideally suited for a large variety of mast configurations, mountings and heights. Featuring a lighter, more compact design and improved thermal management, it is now even easier to install.

### ACCESSORIES



**BIRD DETERRENT** Prevents birds from landing on and damaging the floodlight.



AIMING DEVICE A mechanical visor enabling targeted floodlight aiming.



**MEMORY SETTING** A ring to fixate the targeted tilt position.



DRIVER STIRRUP MOUNTING BRACKET

Enables gearbox mounting to the floodlight stirrup.

### VISORS



### **FRONT VISOR**

An add-on to deeper cut the front spill on the VSP version.



### **REAR VISOR**

An add-on to deeper reduce the back spill on the VSP version.

# DISCOVER **CHAMPION**







	VSP (PAINTED VISOR)	VSR (REFLECTIVE VISOR)	VSP BSC (PAINTED VISOR BACK SPILL CONTROL)	WITHOUT VISOR					
<u>×</u>	Up to 116 166 lm	Up to 119 149 lm	Up to 98 983 lm	Up to 117 871 lm					
Ø	Up to 1511m/W	Up to 155 lm/W	Up to 129 lm/W	Up to 154 lm/W					
	3000 K / 4000 K / 5700 K								
CRI	70								
000	IP66								
	-40 to +45 ℃								
	ІКОВ								
<b>Q</b>	Ball proof								
53	3 10 kV surge voltage protection								
(kg)	22.4 kg without gearbox			20,41 kg without gearbox					
Ø	Resistant to sea side and swimming pool environment								
	Up to 100 000 h L90B10								
	V1 55° / V2 60° / V3 65° (not available for the version without visor)								
	Scx = 0,196 m²	Scx = 0,196 m²	Scx = 0,196 m²	Scx = 0,158 m²					
*	Texturized anthracite different RAL on request								
	DALI-2, DMX RDM								




# **CONFIGURATION GUIDE**

#### LUMINAIRE

CHAMPION	264L	757	V2	VSR	ANT	
Range	LED	CCT/CRI	Light distribution	Visor	Colour	
					ANT	Texturised anthracite
					GY	Texturised light grey
					BK	Texturised black
					Rxxxx	Different RAL on request
				-	Without	visor
				VSR	Reflective	visor
				VSP	Painted v	isor
				VSP BSC	Painted v	isor with back spill control
			-	Without vis	or	
			V1	55°		
			V2	60°		
			V3	65°		
		730	CRI 70 3000 K			
		740	CRI 70 4000 K			
		757	CRI 70 5700 K			
	264L	264 LEDs				
CHAMPION	Product r	ange				
		-				

#### GEARBOX



\*The ambient temperature and the power rating have an influence on the useful lifetime of the luminaire.

# 55°

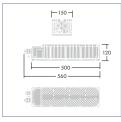
#### CHAMPION V1 55°



#### CHAMPION V2 60°



#### CHAMPION V3 65°



GEARBOX

Configure the ideal product solution with myProduct. The myProduct configurator allows you to quickly and easily configure the luminaire to suit your individual needs. Try it now at www.thornlighting.com/myproduct

WITH FRONT AND

REAR VISOR



As a globally leading luminaire manufacturer, Thorn Lighting provides a five-year warranty for its complete product range within all European Countries. thornlighting.com/guarantee Thorn Lighting is constantly developing and improving its products. All descriptions, illustrations, drawings and specifications in this publication present only general particulars and shall not form part of any contract. The right is reserved to change specifications without prior notification or public announcement. All goods supplied by the company are supplied subject to the company's General Conditions of Sale, a copy of which is available on request. All measurements are in millimetres and weights in kilograms unless otherwise stated. 01/2024 (INT)

CHAMPION VSP BSC



#### thornlighting.com/CHPL